

Pwyllgor Gwasanaethau Iechyd Arbenigol Cymru (PGIAC) Welsh Health Specialised Services Committee (WHSSC)



# Living with Congenital heart Disease

Sheena Vernon MSc Cardiff 10/3/2018



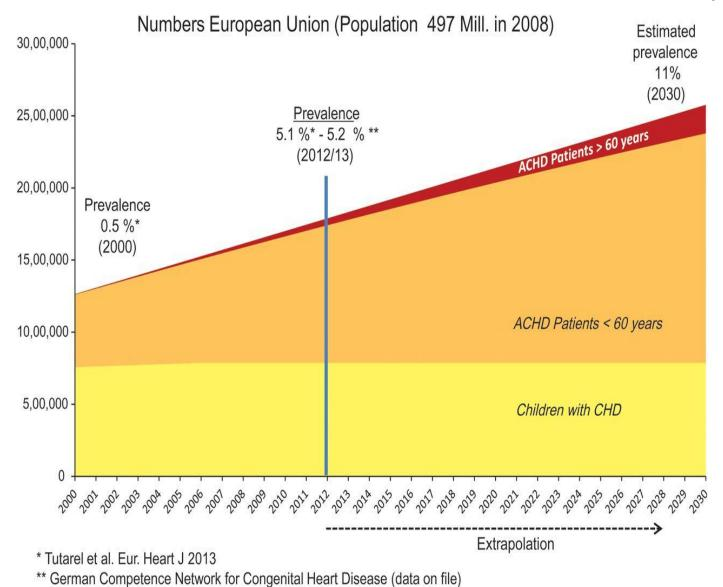
Outline of population- it is big Diet, alcohol, smoking, Endocarditis Exercise Sex, pregnancy, contraception Extreme sports

#### **HISTORY OF POPULATION**

- Incidence: 8 per 1000 live births
- 40 yrs ago mortality was 60%- 70% over the age of 18 years
- Success of cardiac surgery and cardiology
- 85% of CHD patients, including complex, rare and severe conditions will reach adulthood
- More adults than children with CHD







# COMMON CONGENITAL HEART DEFECTS

Atrial Septal Defect	10%
<ul> <li>Ventricular Septal Defect</li> </ul>	30%
<ul> <li>Tetralogy of Fallot</li> </ul>	6%
<ul> <li>Transposition of the Great Arteries</li> </ul>	4%
<ul> <li>Coarctation of the Aorta</li> </ul>	7%
<ul> <li>Patent Ductus Arteriosus</li> </ul>	10%
Aortic Stenosis	6%
<ul> <li>Pulmonary Stenosis</li> </ul>	7%
• Other	20%



FIGHT FOR EVERY HEARTBEAT bhf.org.uk



Updated August 2015

#### **Risk factors** The more risk factors for coronary heart disease you have, the greater your chance of developing it. The good news is that for most risk factors, you can do something about them.



## UNDERSTANDING

- Poor understanding
- Condition
- Follow-up
- Competitive sport
- Deterioration
- Risk endocarditis
- Smoking and alcohol
- Inheritance
- Contraception and pregnancy

• 91x17yrs



Van Deyk, K. et al 2010 AmJC

#### DIET

- Healthy low fat
- CVS risk factors
- Junk food
- Cholesterol


5-A-DAY WITH HEART MATTERS



## ALCOHOL

- Poor understanding safe drinking
- Stimulant drinks
- HR ↑, BP ↑
- Effects of excessive drinking INR

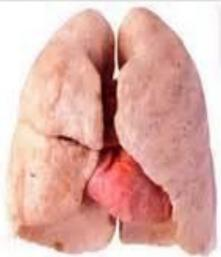




#### **SMOKING**

- 10 million adults in UK smoke
   21% men and 19% women.
- Two-thirds start before the age of 18
- Causes 80% of deaths from lung cancer
- 80% of deaths from bronchitis+emphysema
- 17% of deaths from heart disease
- £2.7 billion pa treating diseases caused by smoking

- HR ↑
- ↓02 RR ↑
- ↑BP
- ↑Toxins 4000
- Damage vessels
- ↑risk of MI, CVA +clotting
- ↑respiratory disease
- ↑ cancer







#### **INFECTIVE ENDOCARDITIS**

- Infection of the lining of the heart + valves micro-organisms from poor dental hygiene, dental intervention, piercing, tattoos, minor procedures.
- Flu like symptoms more than 5 days.
- Blood cultures, echo, ecg, cxr,
- weight, urinalysis.
- IV antibiotics for 4-6 weeks.
- Change in antibiotic prophylaxis
- Education



#### **INFECTIVE ENDOCARDITIS**


- Symptoms and change in prophylaxsis
- High risk lesions.
   Dentist.



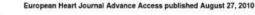




Supporting young people and adults born with a heart condition



#### **ESC GUIDELINES**



Exception Heart Internal

doi:10.1093/ourhearti/eho249

ESC GUIDELINES

#### i ESC Guidelines for the management of grown-up congenital heart disease (new version 2010)

The Task Force on the Management of Grown-up Congenital Heart Disease of the European Society of Cardiology (ESC)

#### Endorsed by the Association for European Paediatric Cardiology (AEPC)

Authors/Task Force Members: Helmut Baumgartner (Chairperson) (Germany)®, Philipp Bonhoeffer (UK), Natasja M. S. De Groot (The Netherlands), Fokko de Haan (Germany), John Erik Deanfield (UK), Nazzareno Galie (Italy), Michael A. Gatzoulis (UK), Christa Gohlke-Baerwolf (Germany), Harald Kaemmerer (Germany), Philip Kilner (UK), Folkert Meijboorn (The Netherlands), Barbara J. M. Mulder (The Netherlands), Erwin Oechslin (Canada), Jose M. Oliver (Spain), Alain Serraf (France), Andras Szatmari (Hungary), Erik Thaulow (Norway), Pascal R. Vouhe (France), Edmond Walma (The Netherlands).

ESC Committee for Practice Guidelines (CPG): Alec Vahanian (Chairperson) (France), Angelo Auricchio (Switzerland), Jeroen Bax (The Netherlands), Claudio Ceconi (Italy), Veronica Dean (France), Gerasimos Filippatos (Greece), Christian Funck-Brentano (France), Richard Hobbs (UK), Peter Kearney (Ireland), Theresa McDonagh (UK), Bogdan A. Popescu (Romania), Zeljko Reiner (Croatia), Udo Sechtern (Germany), Per Anton Sirnes (Norway), Michal Tendera (Poland), Panos Vardas (Greece), Petr Widimsky (Czech Republic).

Document Reviewers: Theresa McDonagh (CPG Review Coordinator) (UK), Lorna Swan (Co-Review Coordinator) (UK), Felicita Andreotti (Italy), Maurice Beghetti (Switzerland), Martin Borggrefe (Germany), Andre Bozio (France), Stephen Brecker (UK), Werner Budts (Belgium), John Hess (Germany), Rafael Hirsch (Israel), Guillaume Jondeau (France), Jorma Kokkonen (Finland), Mirta Kozeli (Slovenia), Serdar Kucukoglu (Turkey), Mari Laan (Estonia), Christos Lionis (Greece), Irakli Metreveli (Georgia), Philip Moons (Belgium), Petronella G. Pieper (The Netherlands), Vladimir Pilossoff (Bulgaria), Jana Popelova (Czech Republic), Susanna Price (UK), Jolien Roos-Hesselink (The Netherlands), Miguel Sousa Uva (Portugal), Pilar Tornos (Spain), Pedro Trigo Trindade (Switzerland), Heikki Ukkonen (Finland), Harnish Walker (UK), Gary D. Webb (USA), Jørgen Westby (Norway).

The disclosure forms of the authors and reviewers are available on the ESC website www.escardio.org/guidelines

ESC entities having participated in the development of this document:

Associations: European Association of Percutaneous Cardiovascular Interventions (EAPCI), European Heart Rhythm Association (EHRA), Heart Failure Association (HFA), European Association of Echocardiography (EAE) Councils: Cardiology Practice, Council on Primary Care, Cardiovascular Imaging, Cardiovascular Nursing and Allied Professions (CCNAP)

Working Groups: Grown-up Congenital Heart Disease, Pulmonary Circulation and Right Ventricular Function, Valvular Heart Disease, Cardiovascular Surgery, Thrombosis, Acute Cardiac Care

\*Concepted ing author: Adult Congenital and Valvalle Heart Discose Center (BMVH-Zentrum) Placeter, Organises of Cardiology and Angology, University Hospital Placeter, Attent-Schweiten-Ser, EL D-48149 Marenier, Germany, Tel. 449 311 8346110, Fax. 449 251 8346109, Small Interact Journal Interactionage (Interactional Interaction). The content of these Baregean Society of Cardinitogy (ESC) Guidelines has been published for personal and estuasianal use only. No conversitial use is authorized. No part of the

BIC Guidelines may be translated or reproduced in any form without written permission from the BIC. Permission can be obtained upon submission of a written respect to Default University frees, the publisher of the European Henry journal and the party subherized to handle such permissions on behalf of the EIC.

Distance. The ESC Guidelines represent the sieue of the ESC and serve around at after careful consideration of the available evidence at the time frep were written. H professionals are encouraged to take them fully into account when exercising their clinical judgement. The guidalines do not, however, override the individual responsibility of health professionals to make appropriate doctions in the circumstances of the individual justients, in consultation, with that patient, and where appropriate and necessary the patient's pardian or care. It is also the health professional's responsibility to welly the rules and regulations applicable to drugs and devices at the time of prescription. © The European Society of Cardiology 2015. All radio resonand. Por corrections place analy control permissional Enderdee may are

European Heart Journal Advance Access published August 29, 2015

European Heart Journal dok10.1093/eurheartj/ehv319 ESC GUIDELINES

#### 2015 ESC Guidelines for the management of infective endocarditis

The Task Force for the Management of Infective Endocarditis of the European Society of Cardiology (ESC)

Endorsed by: European Association for Cardio-Thoracic Surgery (EACTS), the European Association of Nuclear Medicine (EANM)

Authors/Task Force Members: Gilbert Habib\* (Chairperson) (France), Patrizio Lancellotti\* (co-Chairperson) (Belgium), Manuel J. Antunes (Portugal), Maria Grazia Bongiorni (Italy), Jean-Paul Casalta (France), Francesco Del Zotti (Italy), Raluca Dulgheru (Belgium), Gebrine El Khoury (Belgium), Paola Anna Erba<sup>a</sup> (Italy), Bernard lung (France), Jose M. Miro<sup>b</sup> (Spain), Barbara J. Mulder (The Netherlands), Edyta Plonska-Gosciniak (Poland), Susanna Price (UK), Jolien Roos-Hesselink (The Netherlands), Ulrika Snygg-Martin (Sweden), Franck Thuny (France), Pilar Tornos Mas (Spain), Isidre Vilacosta (Spain), and Jose Luis Zamorano (Spain)

Document Reviewers: Çetin Erol (CPG Review Coordinator) (Turkey), Petros Nihoyannopoulos (CPG Review Coordinator) (UK), Victor Aboyans (France), Stefan Agewall (Norway), George Athanassopoulos (Greece), Saide Aytekin (Turkey), Werner Benzer (Austria), Héctor Bueno (Spain), Lidewij Broekhuizen (The Netherlands), Scipione Carerj (Italy), Bernard Cosyns (Belgium), Julie De Backer (Belgium), Michele De Bonis (Italy), Konstantinos Dimopoulos (UK), Erwan Donal (France), Heinz Drexel (Austria), Frank Arnold Flachskampf (Sweden), Roger Hall (UK), Sigrun Halvorsen (Norway), Bruno Hoen<sup>b</sup> (France), Paulus Kirchhof (UK/Germany),

<sup>6</sup> Corresponding authors: Gibert Hubbs Service de Cardiologie, CHUL De La Timone, 8d Jean Houlin, 13005 Marcelle, France, Tel: +33 4 91 38 75 48, Fax: +33 4 91 38 77 64. Fraik elberth

Particle Lanceletti, University of Uses Hospital, GICA Caroliseasular Sciences, Departments of Carolision, Heart Valve Clinic, CHU Sart Tilman, Lilee, Beloum – GVM Carolander, Sciences, Departments of Carolision, Heart Valve Clinic, CHU Sart Tilman, Lilee, Beloum – GVM Carolander, Sciences, Departments of Carolision, Heart Valve Clinic, CHU Sart Tilman, Lilee, Beloum – GVM Carolander, Sciences, Departments of Carolision, Heart Valve Clinic, CHU Sart Tilman, Lilee, Beloum – GVM Carolander, Sciences, Departments of Carolision, Heart Valve Clinic, CHU Sart Tilman, Lilee, Beloum – GVM Carolander, Sciences, Departments of Carolision, Heart Valve Clinic, CHU Sart Tilman, Lilee, Beloum – GVM Carolander, Sciences, Departments of Carolision, Heart Valve Clinic, CHU Sart Tilman, Lilee, Beloum – GVM Carolander, Sciences, Departments of Carolision, Heart Valve Clinic, CHU Sart Tilman, Lilee, Beloum – GVM Carolander, Sciences, Departments of Carolision, Heart Valve Clinic, CHU Sart Tilman, Lilee, Beloum – GVM Carolander, Sciences, Departments of Carolision, Heart Valve Clinic, CHU Sart Tilman, Lilee, Beloum – GVM Carolander, Sciences, Departments of Carolision, Heart Valve Clinic, CHU Sart Tilman, Lilee, Beloum – GVM Carolander, Sciences, Departments of Carolision, Heart Valve Clinic, CHU Sart Tilman, Lilee, Beloum – GVM Carolander, Sciences, Departments of Carolision, Heart Valve Clinic, CHU Sart Tilman, Lilee, Beloum – GVM Carolander, Sciences, Departments of Carolision, Heart Valve Clinic, CHU Sart Tilman, Lilee, Beloum – GVM Carolander, Sciences, Departments of Carolision, Heart Valve Clinic, CHU Sart Tilman, Lilee, Beloum – GVM Carolander, Sciences, Departments of Carolision, Heart Valve Clinic, CHU Sart Tilman, Lilee, Sciences, Departments of Carolision, Heart Valve Clinic, CHU Sart Til Research, E.S. Health Science Foundation, Lugo (RA), Italy, Tel: +1240667156, Fac: +1743667154, Ernalt planoeflorri(3ch)

ESC Committee for Practice Guidelines (CPG) and National Cardiac Societies document reviewers: listed in the Appendi ESC entities having participated in the development of this document:

ESC Associations: Acate Cardiovasolar Care Association (ACCA). European Association for Cardiovasolar Prevention & Rehabilitation (SACPR). European Association of Card ovacular Imaging (EACVI), European Heart Rhythm Association (EHRA), Heart Falure Association (HFA). ESC Councils Cauching Practice (CCP), Council on Cardiovasolar Nursing and Alivel Professions (CCNAP), Council on Cardiovasolar Primary Care (CCPC).

ESC Working Groups: Cardiovascular Pharmace therapy, Cardiovascular Surgery, Grouw-up Congenital Heart Disease, Hydecardial and Pericardial Diseases, Pulmorary Circulation and Right Ventricular Function, Thrombosis, Valvular Heart Disease.

The content of these European Society of Candicipy (ESC) Guidelines has been published for personal and educational use only. No commercial use is authorized. No part of the RSC Guidelines may be translated or reproduced in any form without written permission from the ISC. Permission can be obtained upon submission of a written request to Oxford University Press, the publisher of the Exception Heart journal and the party authorized to handle such permission on behalf of the ESC.

Disclaimer. The ESC Guidelines represent the views of the ESC and were produced after careful consideration of the userfile and medical incoviedge and the wideware available at the time of their publication. The ESC is not responsible in the event of any contradiction, discregancy and/or ambiguity between the ESC Guidelines and any other official recommendations or guidelines issued by the relevant public health authorities, in particular in relation to good use of healthcare or the apeutic strategies. Health professionals are encouraged to take the ESC Cubicher fully into account when exercising their clinkal judgment, as will as in the determination and the implementation of preventive, diagnostic or through a clinkal encoded intransities to revent the ESC Guidalism do not centrally, a may entances, the hiddkal engenetiality of the this predictionable to raise apprepriors and clinkal encoded accounts and on a state in their books on and on central encodes with the statement where appreciate and clinkal encoded accounts and the encoded accounts and the revenue, the predict carries, their encodes and clinkal encoderate or distances that and the encoderation and the central encodes and the encoderate and the encoderate carries. Here do the ISE Guideline concept health professions from taking time full and careful consideration the relevant affecting programmers would also be a guideline. It is done the pather test is achieved to manage earling and the control of the interfluing accessed of the prosent to their respective child all of the specific fluing accessed of the programmers of the interfluence of the programmers of the product of the programmers of the specific fluing accessed of the programmers of the interfluing accessed of the programmers of the application fluing accessed on the programmers of the interfluing accessed of the programmers of the application fluing accessed on the programmers of the interfluing accessed on the programmers of the application fluing accessed on the programmers of th © The European Society of Cardiology 2015. All rights reserved. For permissions please email: journals.permissions@oug.com

#### EXERCISE

- Encourage exercise
- Isotonic (dynamic or CVS exercise) e.g. jogging or swimming
- Isometric (static) e.g. weight lifting and gym
- Depends on condition/ exercise on prescription
- Based on haemodynamics, arrhythmia
- Avoid intense physical activity, competitive, contact sport and weight lifting with mod to severe lesions
- Sudden death is v rare
- Guidelines

Task force 8 Sport ESC

www.nhs.uk **MAS** choices


# NHS choices

#### Check your heart age



- 'Activity is reasonable' ? Complex
- Sexual dysfunction, anxiety, depression
- Medication affects sex drive
- Drugs for erectile dysfunction: avoid with nitrates
- Poor contraception 28%
   Pregnancy/MDT/genetic counselling
- Study shows sexual <u>functioning is impaired</u>
- Information about sexuality, pregnancy, delivery and heredity should given at young age







#### PREGNANCY

- Planned pregnancy
- Pre-pregnancy counselling
- Inheritance



Connolly and Warnes (2003)

#### PREGNANCY

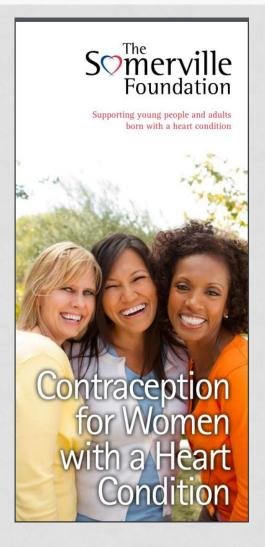
- Symptom free before pregnancy, normal pregnancy
- Circulating vol. doubles
- Increased concern due to heart failure, arrhythmias, thromboembolus, reduced oxygen to the baby.
- Saturations less than 80% advised not to become pregnant.
- In Eisenmengers Syndrome high risk

#### CONTRACEPTION

- Most women regular methods
- Think carefully
- Cyanosed risk of thrombosis, the combined pill may predispose to thrombosis.
- Progesterone only pill Cerazette.
- Injection may cause bruising for the patients on Warfarin
- Low progesterone Implanon
- IUD theoretical risk of infection
- Sterilization high risk/prognosis




#### RESOURCES





## **EXTREME SPORTS**

- Bungee jumping
- Skiing
- Parachute
- High altitude/hypoxia
- Warfarin
- Diving HR↓
- ↑ pul oedema
- ↑air embolism
- ↑decompression R-L



#### **THEME PARK RIDES**



•HR • BP↑ •BP↓ Avoid dogems Warfarin

#### **FLYING**

- Oxygen
- Wheelchair
- Hydrated
- DVT
   Prophylaxis/
- Aspirin
- Infection
- Clinic letter
- Travel
   insurance



#### **RECREATIONAL DRUGS**

- Ecstasy and speed arrhythmias
- BZP arrhythmias
- Ketamine slows down HR
- Advise against
- IV endocarditis





# **RISK TAKING**

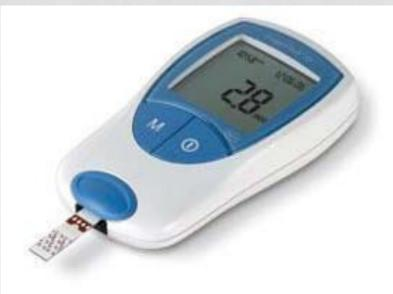
- Smoking, alcohol
- Substance abuse
- Risky sexual behaviour
- Non-adherence/DNA
- Extreme sport
- Cyanosis
- Social problems
- Depression
- Anger



NSF 2006 Tong E and Kools S 2004

#### COAGUCHEK

#### INR test







#### SCARS

- Scars
- Body image
- Camouflage make-up



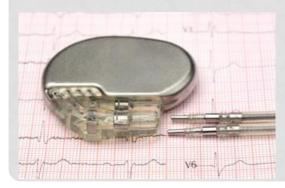


McMurray R et al 2001

https://www.changingfaces.org.uk/skin-camouflage

#### DRIVING





https://www.gov.uk/contact-the-dvla

#### **ADVICE LINE**

- Admission, surgery, intervention, pregnancy, learning disability, TYA
- Advice for HC professionals
- Lifestyle
- Long haul flights/ travel
- Employment issues/benefits
- Meds and warfarin
- INR Coaguchek



#### **SOCIAL ISSUES**

- Interrupted Education
- Peer Pressure
- Employment Difficulties
- Insurance Problems
- Benefits complicated
- Mild 50% rejection
- Moderate 400%



#### **CAREERS AND EMPLOYMENT**

- Employment advice and support
- Only 10% are totally disabled
- Intellectual limitations
- Isolation and low self esteem
- National Careers Service
- www.direct.gov.uk/youngpeople
- Life Insurance
- Mortgage and buying a house
- Variable loading
- Travel insurance shop around

#### National Careers Service

Helping you take the next step

#### SUPPORT

- Somerville Foundation
- Newsletter / leaflets
- Telephone help line



- Support groups/mental health
- Financial support
- Workshops / conferences
- Web Sites
- BHF Lifestyle advice



The American Heart Association's Diet and Lifestyle Recommendations *www.heart.org* 




To support adult standards guidelines from RCN for nursing published



#### RCN COMPETENCES

# Adult congenital heart disease nursing

RCN guidance on roles, career pathways and competence development





#### GUIDELINES


- European Society of Cardiology's guidelines on the "Management of Grown Up Congenital Heart Disease" 2010
- The British Cardiac Society Working Party on Grown-up congenital heart disease (GUCH). September 2002.
- The 32nd Bethesda conference: Care of the Adult with Congenital Heart Disease JACC Vol 37, 2001.
- The Canadian Cardiovascular Society's Consensus Conference update 2001 update
- AHA.

# **THANK YOU**



## OUTPATIENTS





# WORK LOAD

- In-patient and out patient issues
- Surgery, cardiology, medical admissions, arrhythmias, endocarditis, heart failure.
- Learning disability work
- Pregnancy/contraception
- Teenage and young adult clinic
- End of life care
- Pulmonary hypertension
- Lifestyle, endocarditis prophylaxis
- Medication e.g. Warfarin
- Telephone Advice1500 calls pa

## PSYCHOLOGICAL ASPECTS OF CARE

- Patient characteristics 2 groups
- Teenagers and parents
- LD 10% Capacity assessment and BIM
- Fears, phobias, anger and depression

Emotional and Mental Health Resources

## PHYSICAL ASPECTS OF CARE

- Infective Endocarditis
- Arrhythmias/heart failure
- Surgery +/- re-operation risks Intervention
- Stroke
- Cyanosis/Polycythaemia
- Pregnancy/Contraception
- Coronary Artery Disease

#### ARRHYTHMIAS

- Operative procedures from the early years resulting in arrhythmias due to scarring affecting the conducting pathway
- A/F, atrial flutter are signs of deterioration in patients with Fontans, Fallots, A.S, single ventricle hearts and right sided conduit
- Treatment return them to S/R and anticoagulate.
- Risk of S.C.D.
- Ablation, pacemaker or I.C.D.

#### SURGERY

- Risk of re-operation in this group
- Adhesions, bleeding, longer by-pass time.
- Affects renal and liver function
- Risk of arrhythmias post –op
- Cyanosed patient will require a higher PCV
- Higher filling pressures may be needed in some conditions
- Pericardial and pleural effusions may occur

## OUTPATIENTS



## OUTPATIENTS



#### CYANOSIS

- Cyanosis results from an increase in circulating RBC as the body attempts to improve its oxygen carrying capacity
- Increased viscosity can lead to thrombosis, stroke, embolus, infection brain abscess, PH, gout, gall stones, iron deficiency, arrhythmias, and renal dysfunction
- Caution if NBM, IV fluids





